A PAT Example: Tablet Coating

Carl Wassgren, Ph.D.

Associate Professor of Mechanical Engineering and Industrial and Physical Pharmacy (by courtesy)
School of Mechanical Engineering
Purdue University
West Lafayette, IN 47907-2088 USA
email: wassgren@purdue.edu

Outline

- Literature review
- Discrete element modeling
- Tablet forces
- Inter-tablet variability
- Intra-tablet variability
- Conclusions and future work

Process Analytical Technology

- "A system for designing, analyzing, and controlling manufacturing through timely measurements (i.e., during processing) of critical quality and performance attributes of raw and in-process materials and processes with the goal of ensuring final product quality."
- "The ability to predict reflects a high degree of process understanding."

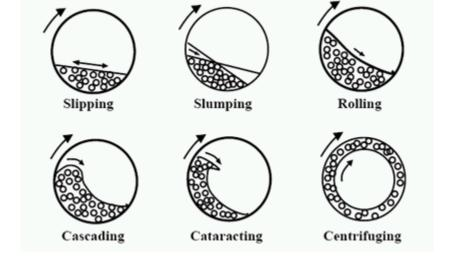
Why coat tablets?

- Product appearance and ID
- Increase swallowability / patient compliance
- Provide a barrier from environment
 - core stability (heat, light, moisture)
 - mask taste and odor
- Increase strength and fracture resistance
- Alter drug release from core (functional)
- Separate reactive drug compounds



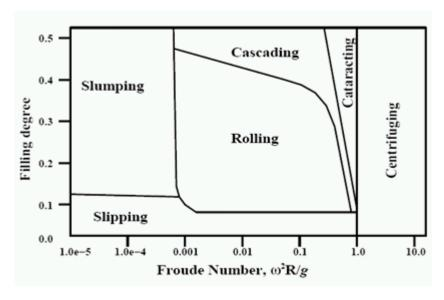
 Rotating horizontal drum dynamics

(Rutgers, 1965; Henein *et al.*, 1983; Mellmann, 2001)

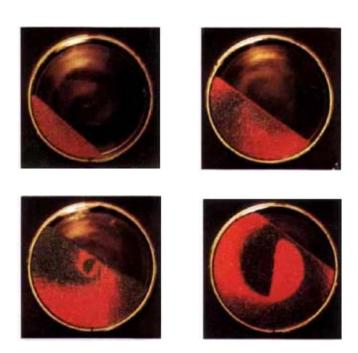


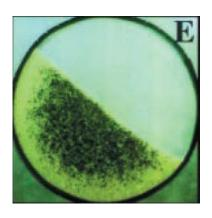
$$\operatorname{Fr} = \frac{\omega^2 R^2}{gR} = \frac{\omega^2 R}{g}$$

$$= \frac{KE}{PE}$$



 Mixing and segregation in rotating horizontal drums (Metcalfe et al., 1995; Ottino and Khakar, 1995)





- Tablet exposure and circulation times (Prater et al., 1980¹; Leaver et al., 1985²; Yamane et al., 1995³; Sandadi et al., 2004⁴; Denis et al., 2003⁵)
 - avg. surface exposure time per pass and std. dev. ↓ as drum speed and fill level ↑
 - circulation period ↓ as drum speed ↑ and fill level ↓
 - circulation period independent of fill level⁵
- Inter-tablet variability (Leaver *et al.*, 1985¹; Rege *et al.*, 2002²; Tobiska and Kleinebudde, 2003³; Chang and Leonzio, 1995⁴)
 - due to uneven circulation times
 - variability ↓ as drum speed ↑ and fill level ↓
 - variability not a function of drum speed⁴
 - variability ↓ as coating time ↑

- Intra-tablet variability (Wilson and Crossman, 19971; Sandadi *et al.*, 20042)
 - variability ↓ as tablet sphericity ↑
 - variability ↓ as drum rotation speed ↑
- Mixing elements (Leaver *et al.*, 1985¹; Sandadi *et al.*, 2004²; Skultety *et al.*, 1988³; Smith *et al.*, 2003⁴)
 - baffles ⇒ surface exposure and circulation times ↓ ⇒ inter-tablet variability ↓
 - baffles eliminate "dead zones"
 - in some cases, baffles do not significantly affect variability^{2,3}

- Spray aspects (Tobiska and Kleinebudde, 2003¹; Rege *et al.*, 2002²; Twitchell *et al.*, 1995³)
 - atomizing pressures $\uparrow \Rightarrow$ droplet sizes $\downarrow \Rightarrow$ intratablet variability \downarrow , coating efficiency \downarrow^1
 - atomizing pressures $\uparrow \Rightarrow$ inter-tablet variability \uparrow and non-uniform and elliptical spray patterns²
 - exhaust fan speed, inlet air flow, and temperature do not significantly affect inter-tablet variability²
 - exhaust fan speed $\uparrow \Rightarrow$ coating efficiency \downarrow
 - temperature $\uparrow \Rightarrow$ coating efficiency \downarrow^3

State of Knowledge

- Important parameters identified
- Primarily qualitative trends few quantitative models
 - some conflicting data
 - some variables may be related
 - experimental data is specific to system and operating parameters
 - not clear how to scale or extrapolate data to different conditions
- Only one computational model (Yamane et al., 1995)

Modeling Particulate Systems

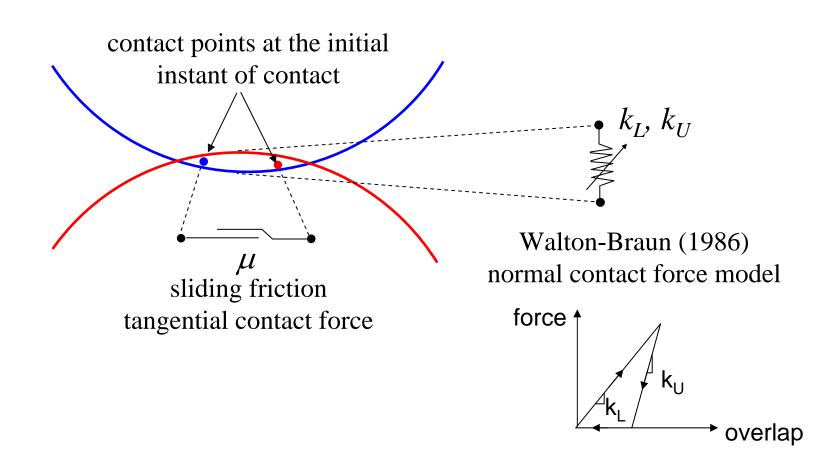
- Continuum Modeling
 - Computational Fluid Dynamics (CFD):
 - processing gases and liquids, fluidized beds, sprays, pneumatic transport
 - Finite Element Modeling (FEM):
 - tablet strength, roller compaction
 - [Population Balance Modeling (PBM)]:
 - granulation and milling
- Discrete (Element) Modeling
 - Model the dynamics of discrete objects
 - Four common approaches:
 - cellular automata
 - Monte Carlo methods
 - hard-particle approach
 - soft-particle approach

Soft-Particle Discrete Element Modeling

Newton's 2^{nd} Law: The rate at which an object's momentum changes (= mass * acceleration, if the object's mass isn't changing) is equal to the net force acting on the object. $\mathbf{F} = m\mathbf{a}$

$$\frac{d\mathbf{v}}{dt} = \mathbf{a}$$
 and $\frac{d\mathbf{x}}{dt} = \mathbf{v}$

Soft-Particle DEM...



Soft-Particle DEM...

- With soft-particle DEM we know at each instant in time:
 - all particle positions, orientations, and translational and rotational velocities
 - the normal and tangential components of the contact forces acting on each particle and the locations of these forces on a particle's surface
- We can also specify individual particle and contact parameters, e.g.:
 - size, density, and shape distributions
 - contact friction coefficients and/or stiffnesses

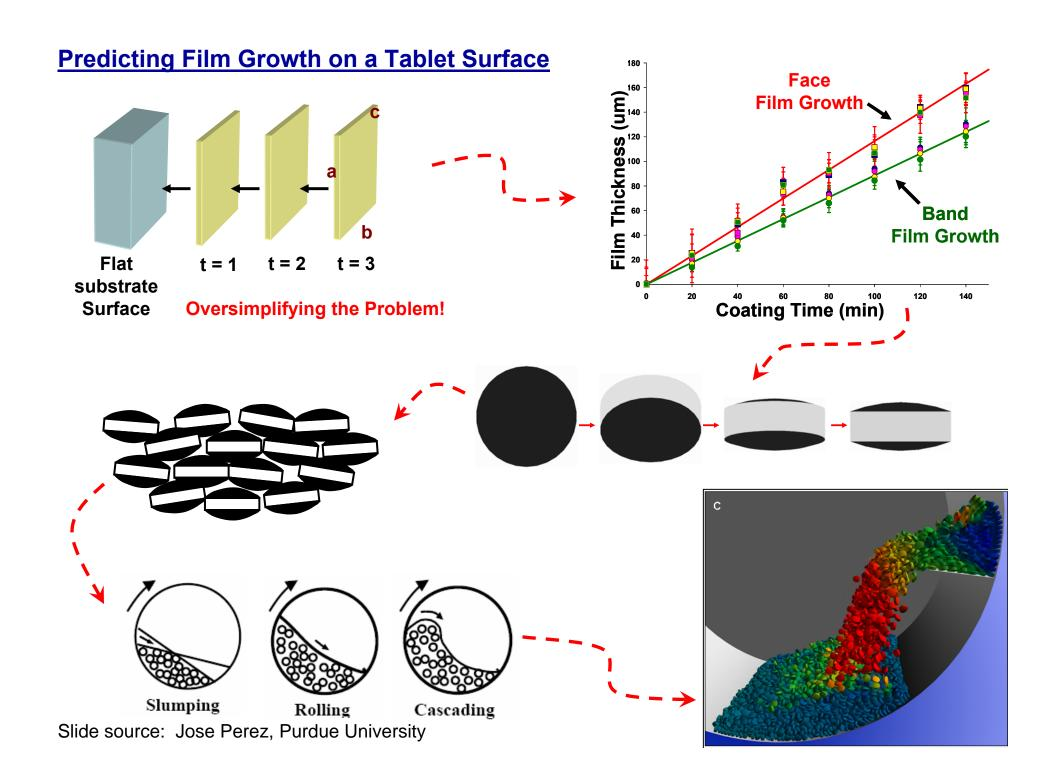
Tablet Coating in a Horizontal Pan

Sponsored by CAMP

- The Consortium for the Advancement of Manufacturing of Pharmaceuticals
- A non-profit consortium of pharmaceutical companies that conducts research focused on decreasing new product time-to-patient, increasing quality, and lowering product costs by enhancing pharmaceutical manufacturing performance.


People working on the project:

- Ph.D. students: Arjun Kalbag (ME), Sumana Penumetcha (IPPH), José Pérez-Ramos (IPPH, GSK)
- M.S. students: Alexis Déchelette (ME), Vince Hoon (CS), Ariel Muliadi (ME)
- Faculty: Dr. Ken Morris (IPPH), Dr. Paul Sojka (ME), Dr. Carl Wassgren (ME)
- Technical Champions: Keith Hill (GSK), Dr. Shawn Whitfield (GSK)

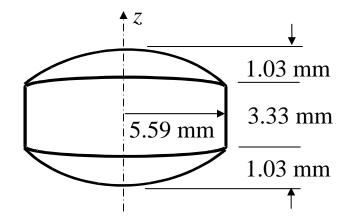


Tablet Coating Experiment


- Thomas Eng. Accela-Cota 24 in. diameter coating pan
- Four slip bars and two baffles



 Experiments use ~7 kg load (~15% fill level in drum) of biconvex tablets



Tablet Coating Simulations



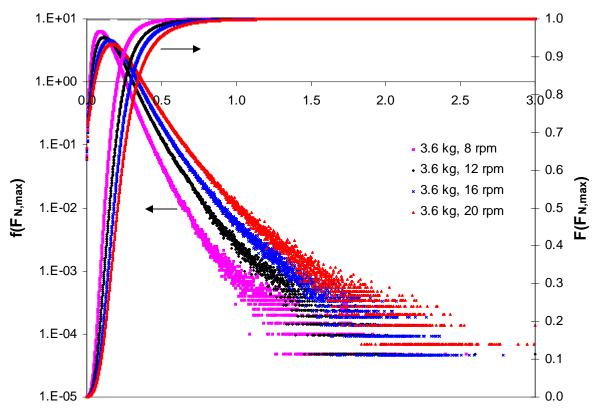
- The simulated pan has the same dimensions as the experimental pan.
- Most of the current simulations use spherical particles with the same volume as the biconvex tablets used in the experiments. (d = 4.7 mm)
- The range of drum speeds and fill loads used in the simulations are the same as in the experiments.

Tablet Coating Simulations...

- Simulation conditions:
 - 5.4 kg load (11,250 tablets) at 12 rpm with and without baffles
- A simulation movie showing:
 - tablets colored based on their translational speed:
 - red ⇒ largest speed
 - blue ⇒ smallest speed
 - slip bar vortices.

Contact Force Measurements

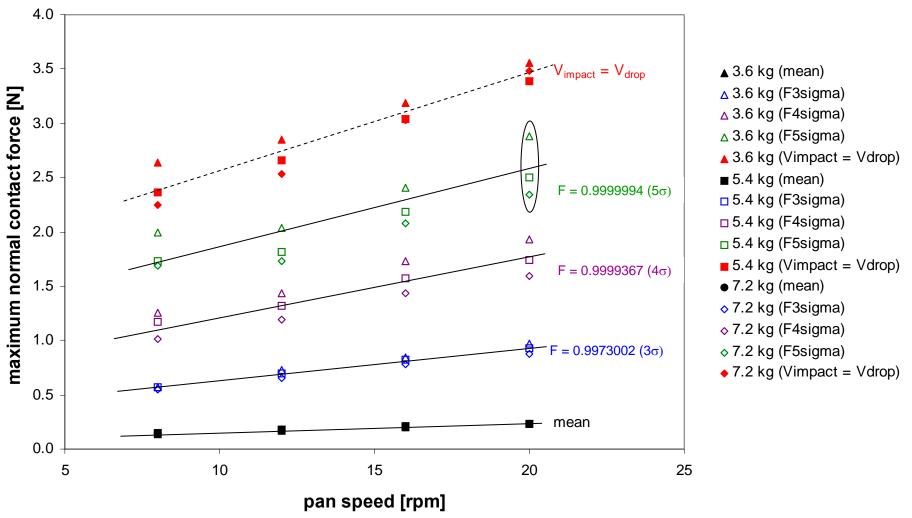
Measurements of the **max normal force** for each tablet are made every 1/60th sec over a period of ~57 sec (depends upon pan speed).



maximum normal contact force, $F_{N,max}[N]$

fraction of measurements with a max normal force between $(F_{N,\max})$ and $(F_{N,\max}+dF_{N,\max})=f(F_{N,\max})dF_{N,\max}$ fraction of measurements with a max normal force less than $F_{N,\max}=F(F_{N,\max})=\int\limits_0^F f\left(F_{N,\max}\right)dF_{N,\max}$

Contact Force Measurements...



- max contact forces increases linearly with pan speed
- range of max contact forces decreases linearly with pan load
- largest forces due to particles falling from slip bars

Contact Force Measurements...

- Simulation conditions: 7.2 kg load (15,000 tablets) at 12 rpm
- A simulation movie showing tablets colored based on the value of the maximum normal force acting on the tablet (white is large, black is small).
- A movie for the same simulation but only highlighting contacts having a maximum normal force greater than the F = 0.9973 (3 σ) value highlighted.

Inter-Tablet Coating Variability

An analytical "random coating" inter-tablet variability model:

Consider N tablets, all initially with no coating mass. After one "trial," give a random selection of *n* tablets an additional coating mass of Δm .

Now determine the average coating mass, the standard deviation of the coating mass, and the coefficient of variation of the coating mass.

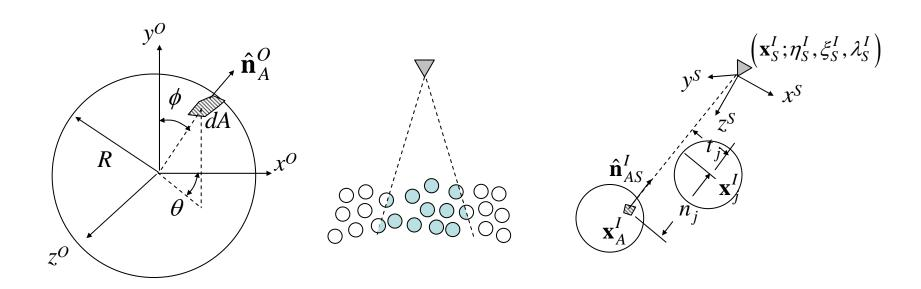
$$\overline{m}(\tau) = \frac{1}{N} \sum_{i=1}^{i=N} m_i(\tau) \qquad \sigma(\tau) = \sqrt{\frac{1}{N} \sum_{i=1}^{i=N} \left[m_i(\tau) - \overline{m}(\tau) \right]^2} \qquad CoV(\tau) = \frac{\sigma(\tau)}{\overline{m}(\tau)}$$

$$\Rightarrow CoV(\tau) = \sqrt{\frac{1}{\tau} \left(\frac{1}{n/N} - 1 \right)}$$

Inter-tablet coating variability in a $\Rightarrow \left| CoV(\tau) = \sqrt{\frac{1}{\tau} \left(\frac{1}{n/N} - 1 \right)} \right| \quad \text{random coating process decreases with} \\ \frac{1}{(\# \text{ coating trials})^{1/2}}. \quad \text{Also}$ ~proportional to 1/(coating fraction)^{1/2}.

Tablet Coating Algorithm

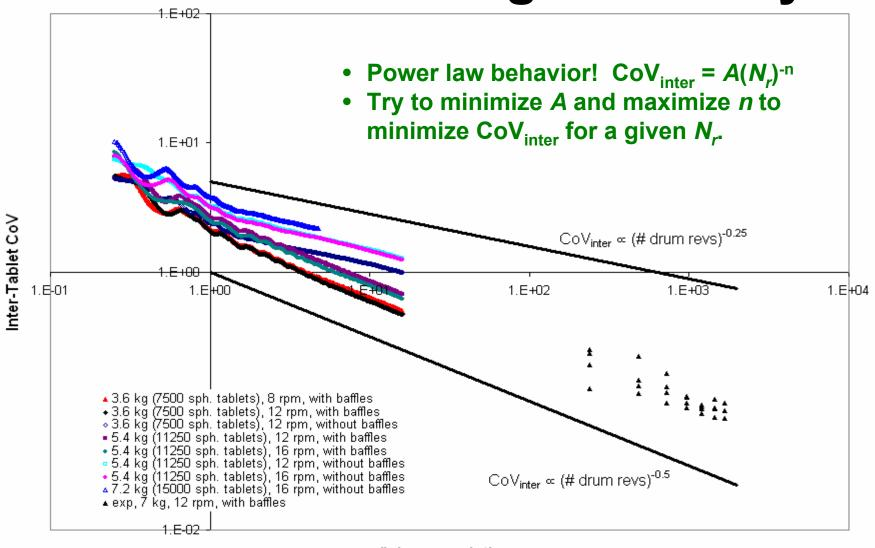
- 1. Discretize each tablet's surface into a collection of "panels."
- 2. Determine if the panel is within the spray cone.
- 3. Determine if the panel can "see" the spray.
- 4. Determine the mass accumulated on the panel.



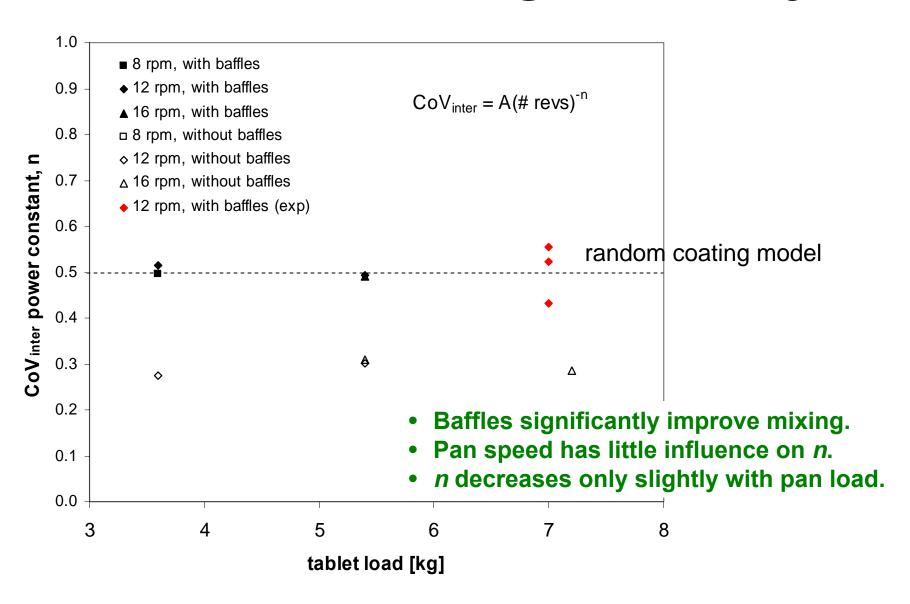
Tablet Coating Algorithm...

- Simulation conditions:
 - 5.4 kg load (11,250 tablets) at 12 rpm with and without baffles
- A simulation movie showing:
 - tablets accumulate coating mass as they pass through the spray cone
 - purple ⇒ no coating mass
 - brighter colors ⇒ increased coating mass

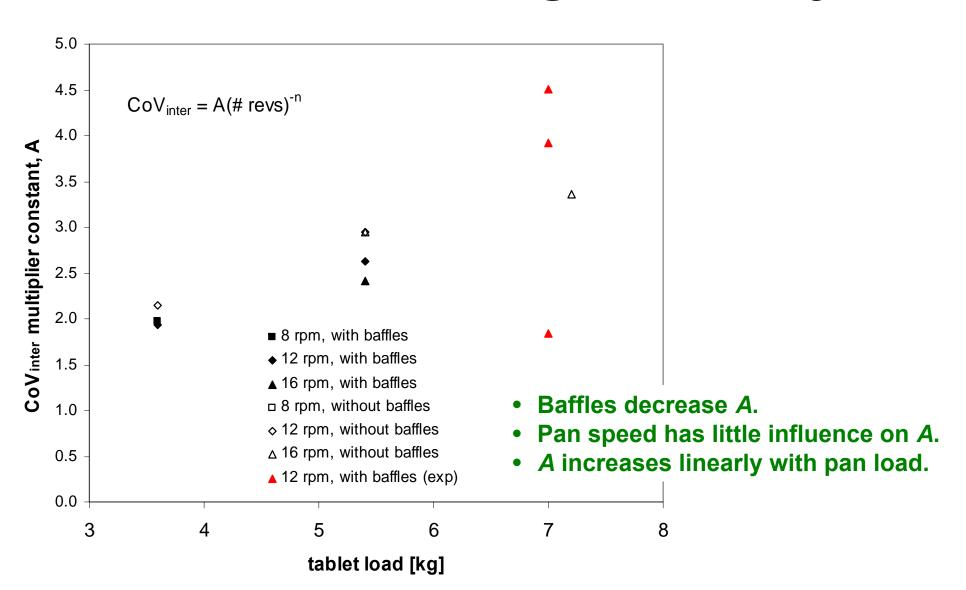
Inter-Tablet Coating Variability



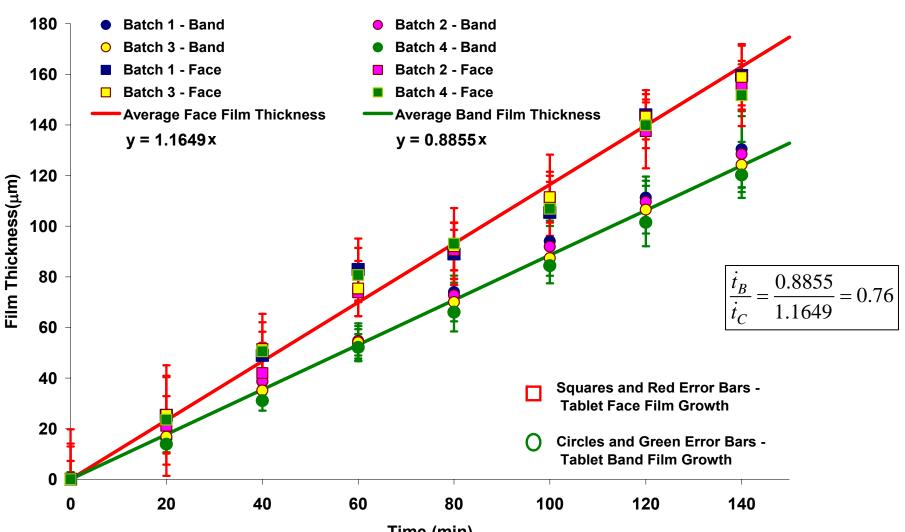
Inter-Tablet Coating Variability...



Inter-Tablet Coating Variability...

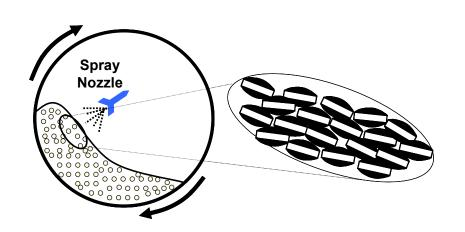


Intra-Tablet Coating Variability

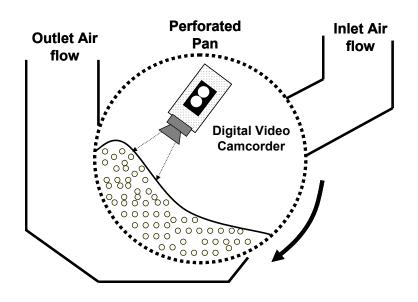



Experimental data provided by: Jose Perez, Purdue University

Intra-Tablet Coating Variability...









Intra-Tablet Coating Variability...

• Define the preferred orientation index, σ :

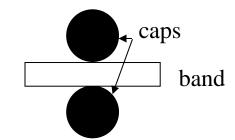
$$\sigma = \frac{B/C|_{\text{measured}}}{B/C|_{\text{ideal}}} \quad \begin{array}{l} \sigma < 1 \Rightarrow \text{ more cap than desired} \\ \sigma = 1 \Rightarrow \text{ ideal} \\ \sigma > 1 \Rightarrow \text{ more band than desired} \end{array}$$

$$\frac{\dot{t}_B}{\dot{t}_C} = 2\sigma$$

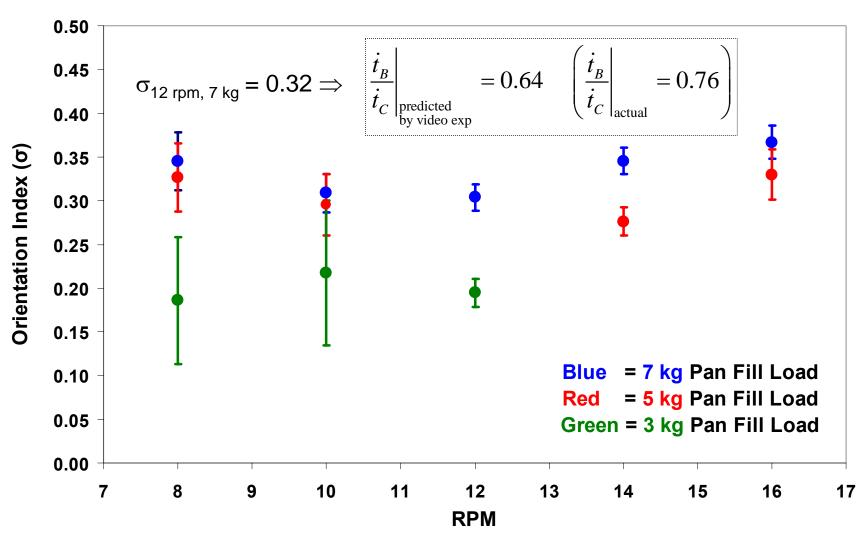
where B/C is the ratio of the projected band-to-cap surface area.

• For the current tablets: $\frac{B}{C}$ = 0.58

$$\frac{B}{C}\Big|_{\text{ideal}} = 0.58$$



Intra-Tablet Coating Variability...



Experimental data provided by: Jose Perez, Purdue University

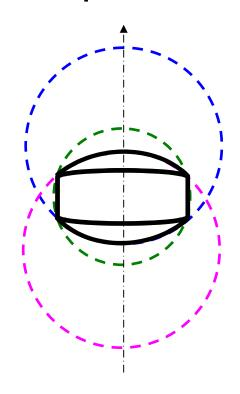
Bi-Convex Tablet Simulations

Glued Spheres Model





Intersecting
Glued Spheres Model





Intersecting glued spheres model: Song et al. (2004)

Bi-Convex Tablet Simulations...

- Simulation conditions:
 - 7.2 kg load (15,000 tablets) at 20 rpm with modified baffles
 - glued sphere model with 17 spheres/tablet

Projected Area Comparison

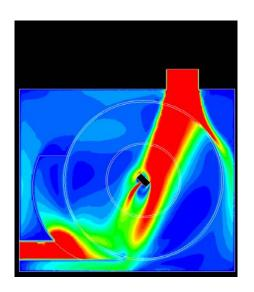


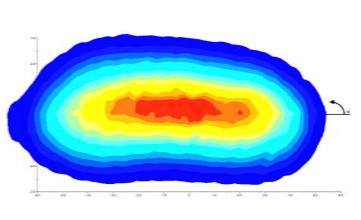


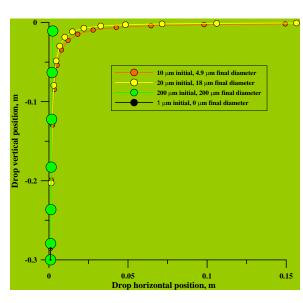
experiment simulation

Additional Tablet Coating Work at Purdue

- Spray dynamics (Prof. Paul Sojka sojka@purdue.edu)
 - computational fluid dynamics (CFD) studies of the spray and drying air
 - experimental measurements of spray drop size, velocity, number flux, and patternation
 - models of drop trajectories and size including evaporation





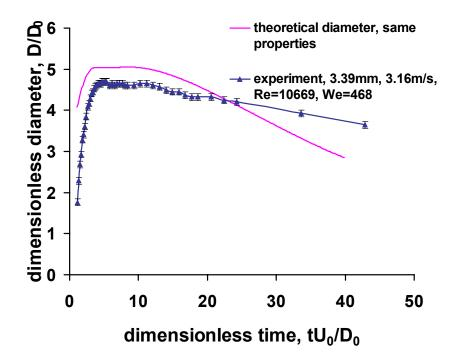


Additional Tablet Coating Work at Purdue

- Drop impact and spreading (Profs. Sojka and Wassgren)
 - analytical and experimental measurements of drop impact and spreading dynamics
 - Newtonian and non-Newtonian liquids

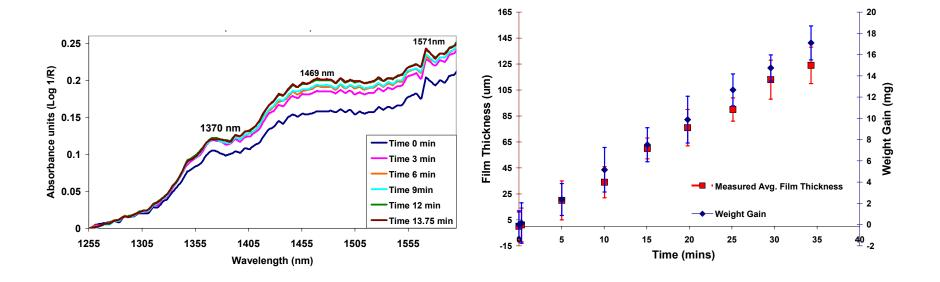


10% HPMC spreading drop



Additional Tablet Coating Work at Purdue

 NIR sensors applied to tablet coating (Prof. Morris – morriskr@purdue.edu)



Conclusions

- Analyses, computations, and experiments can all contribute process understanding
 - empirical curve fits alone are not sufficient
- The discrete element method (DEM) has proven to be a useful computational tool for modeling pharmaceutical systems
 - especially useful for design
 - need to develop simplified relations for realtime control

Questions?

